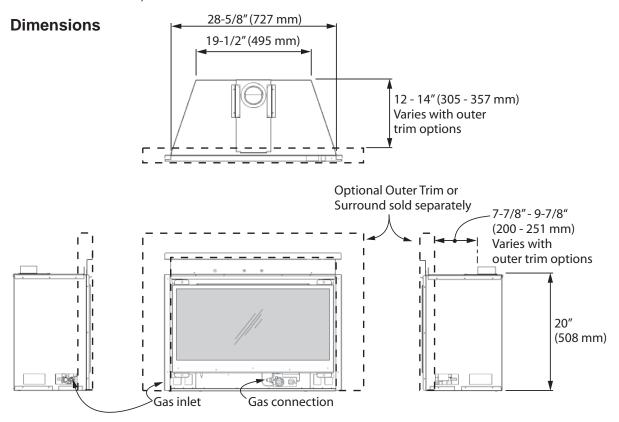
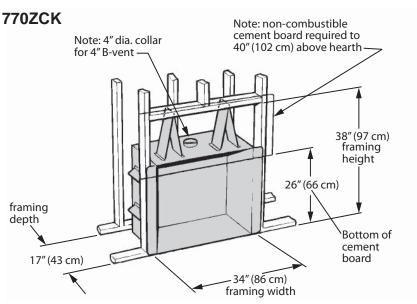


## 738JL Legend G3 Conventional Vent (BV) Insert Dimensions

January 2015

This appliance, as supplied, may ONLY be installed in an existing unaltered, functioning solid-fuel burning fireplace with a working flue and constructed of non-combustible material. This appliance is APPROVED for installation into combustible type construction only when using the 770ZCK Zero Clearance Kit (see separate instructions packaged with the kit for details).



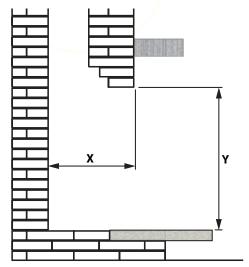




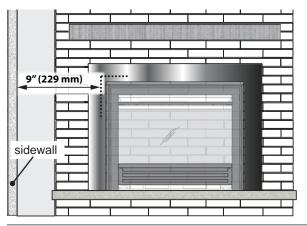
## 738JL Legend G3 Conventional Vent (BV) Insert Clearances

January 2015

2/2



# Do not put furniture or objects within 36" (914 mm) of the front of appliance



## Cavity

Check that masonry step does not interfere with install dimensions or vent pipe.

If mantel is combustible, see *Clearances* next page for allowable clearances.

Minimum width of fireplace opening at front: 28" (711 mm)

X = 12-14" (305-357 mm)—varies with outer trim options Y = 20" (508 mm)

### **Combustible Mantel Clearances**

| Mantel       | 1"       | 1"– 6"      | 9"        | 12"       |
|--------------|----------|-------------|-----------|-----------|
| Projection A | (25 mm)  | (25–152 mm) | (229 mm)  | (305 mm)  |
| Mantel       | 36"      | 39"         | 42"       | 45"       |
| Height B*    | (914 mm) | (991 mm)    | (1067 mm) | (1143 mm) |

\*Measure taken from the underside of the mantel to finished hearth or surface that the unit is sitting on.

## **Finishing Materials**

**Combustible materials:** Material such as wood, compressed paper, plant fibers, plastics or any material capable of igniting and burning, whether flame-proofed or not, plastered or un-plastered.

**Non-combustible materials:** Material such as steel, iron brick, tile, concrete or materials that bear the UL mark for zero (0) fire rating.

### **Sidewall Clearances**

**Minimum** distance from side of appliance (liner box) to combustible wall: 9" (229 mm).

Mantel legs projecting forward less than 6" (152 mm) may be located within 5" (127 mm) of the side of the appliance (liner box).