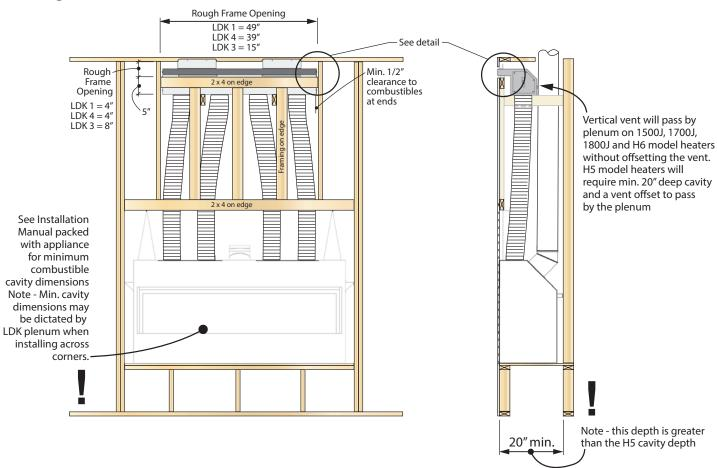


HeatShift LDK Duct Kits for 1100J, 1150J, 1400J, 1500J, 1600J, 1700J and 1800J

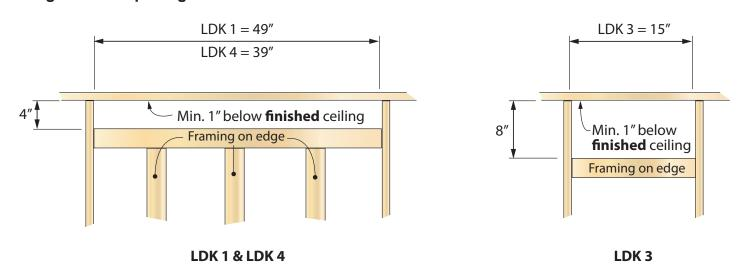
Framing & Clearances

1/5

Framing and Clearances



Rough Frame Openings

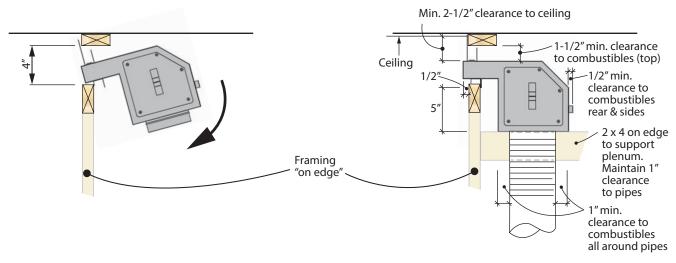


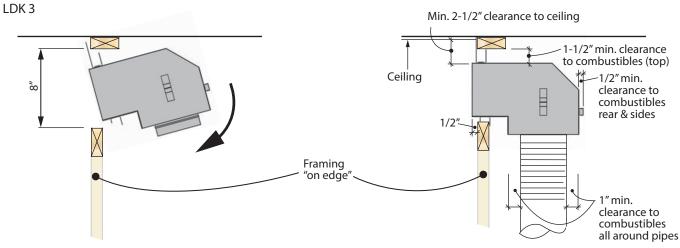
HeatShift LDK Duct Kits for 1100J, 1150J, 1400J, 1500J, 1600J, 1700J and 1800J

Framing & Clearances

2/5







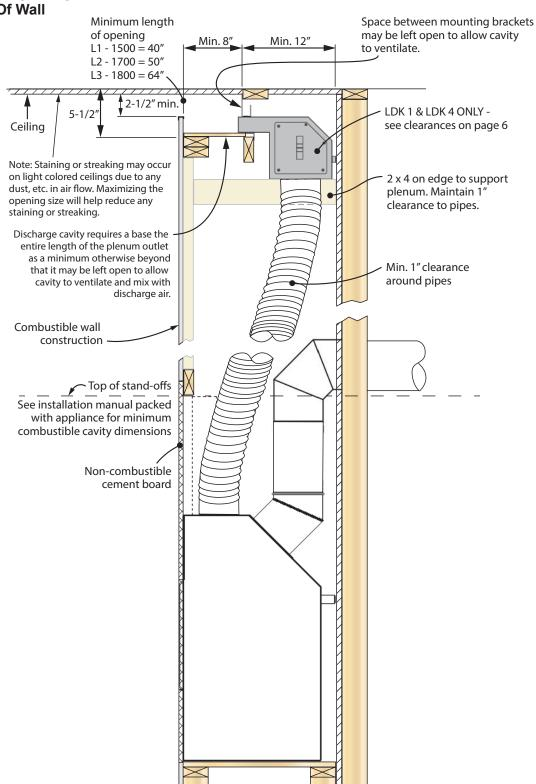


HeatShift LDK Duct Kits for October 2016 1100J, 1150J, 1400J, 1500J, 1600J, 1700J and 1800J

Framing & Clearances

3/5

Alternate Discharge Opening Using Valance Gap At The Top Of Wall



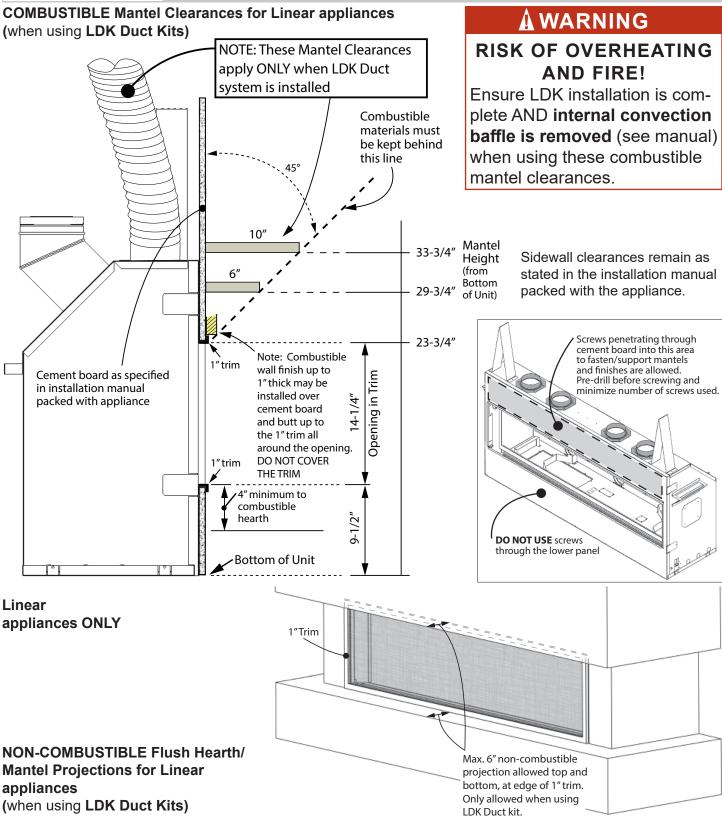


HeatShift LDK Duct Kits for 1100J, 1150J, 1400J, 1500J, 1600J, 1700J and 1800J

Framing & Clearances

4/5

October 2016





HeatShift LDK Duct Kits for 1100J, 1150J, 1400J, 1500J, 1600J, 1700J and 1800J

October 2016

5/5

COMBUSTIBLE Mantel Clearances for H5 and H6 appliances (when using LDK Duct Kits)

Framing & Clearances

